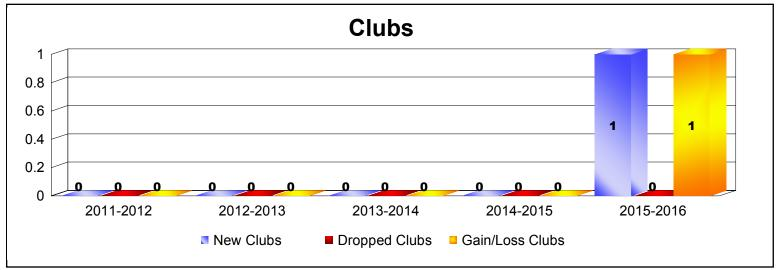
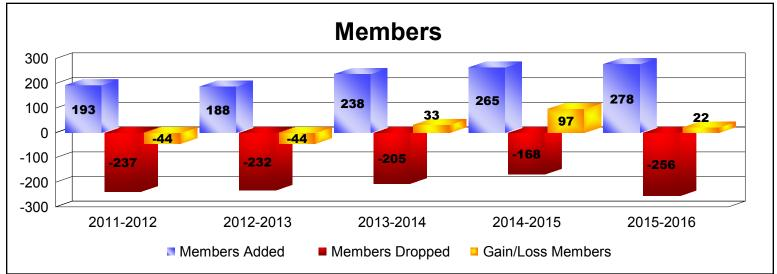
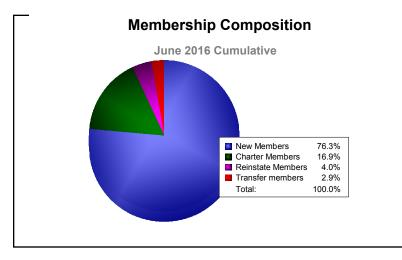
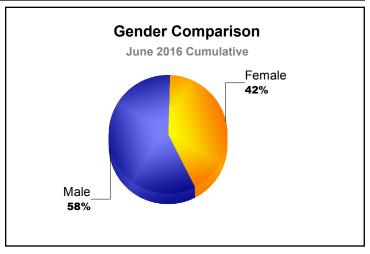
District 50 As of June 2016 Cumulative

Year	New Clubs	Dropped Clubs	Gain/ Loss Clubs	New Members	Charter Members	Reinstate Members	Transfer Members	Total Member Added	Total Members Dropped	Gain/ Loss Members
2011-2012	0	0	0	175	0	10	8	193	-237	-44
2012-2013	0	0	0	164	0	19	5	188	-232	-44
2013-2014	0	0	0	189	2	8	39	238	-205	33
2014-2015	0	0	0	239	4	9	13	265	-168	97
2015-2016	1	0	1	212	47	11	8	278	-256	22
Average	0	0	0	196	11	11	15	232	-220	13





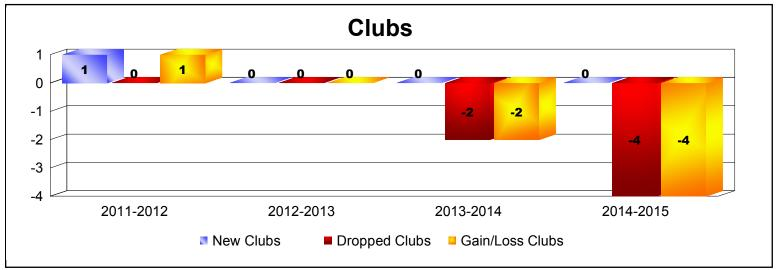


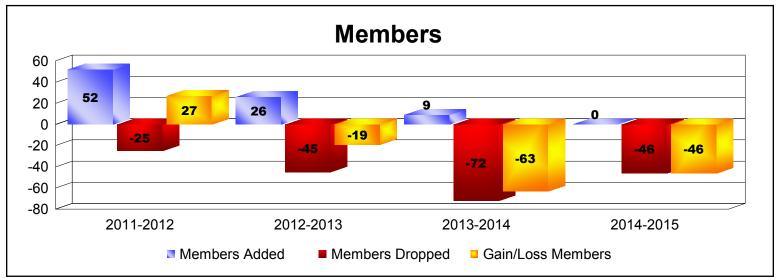


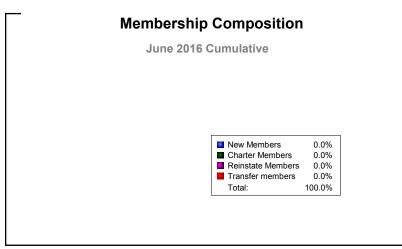
MBR0065 Page 1 of 2 9/15/2016 10:41:51AM

District 50 As of June 2016 Cumulative

Year	New Clubs	Dropped Clubs	Gain/ Loss Clubs	New Members	Charter Members	Reinstate Members	Transfer Members	Total Member Added	Total Members Dropped	Gain/ Loss Members
2011-2012	1	0	1	32	20	0	0	52	-25	27
2012-2013	0	0	0	24	0	2	0	26	-45	-19
2013-2014	0	-2	-2	8	1	0	0	9	-72	-63
2014-2015	0	-4	-4	0	0	0	0	0	-46	-46
Average	0	-2	-1	16	5	1	0	22	-47	-25









MBR0065 Page 2 of 2 9/15/2016 10:41:51AM